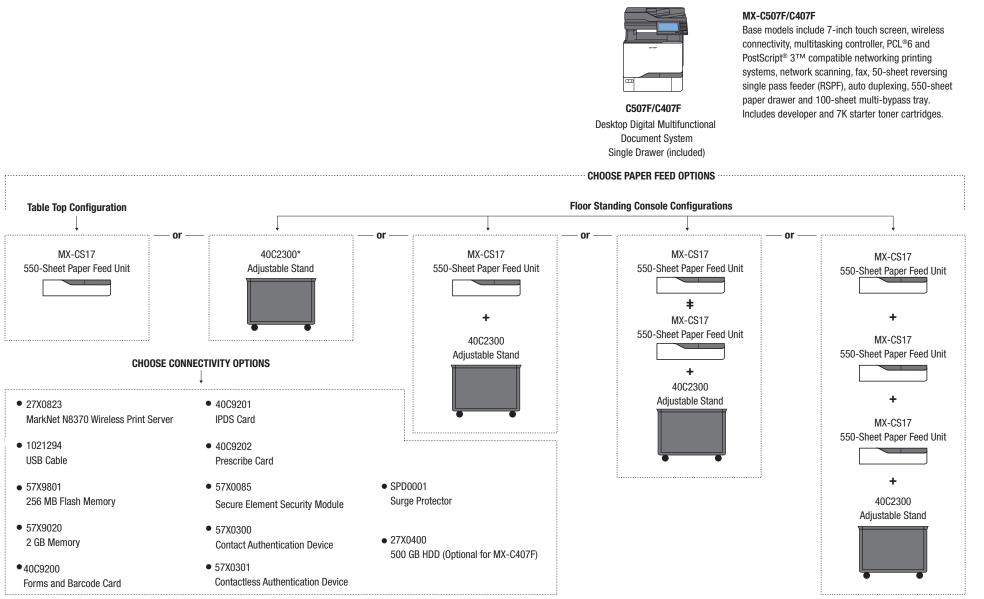
SHARP_®

MX-C507F/C407F

PRODUCT CONFIGURATION



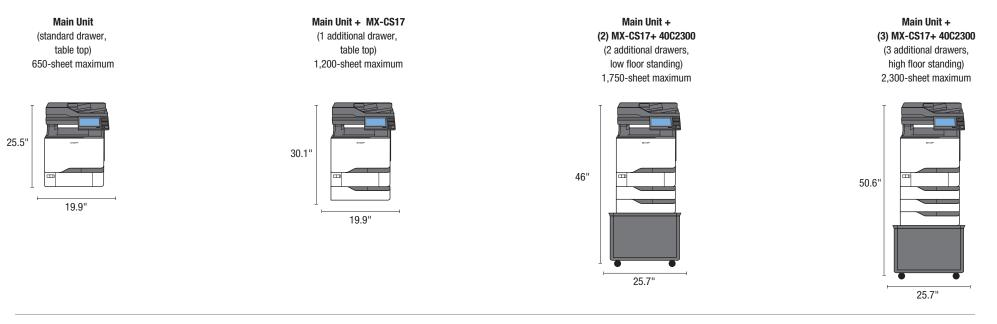
* Cannot be installed for desktop use.

Certain optional equipment may not be available in some areas.

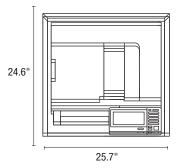
SHARP®

MX-C507F/C407F

SPACE REQUIREMENTS AND PLANNING



Overhead View with Stand



Design and specifications are subject to change without notice. All product dimensions listed are approximate.

Plan ahead to ensure your installation is a great success! Check the latest information on these products and have the following items available prior to installation.

- Firmware: Check the Sharp-PC Service site to make sure the machine and accessories have the latest firmware prior to installation at the customer site.
- Power Source: Verify the power source at the customer site. Requires 110-127 V AC @ 60 HZ with a 15 A receptacle outlet and circuit breaker.
- **Product Keys:** Obtain application codes for any accessories that may require a product key prior to arrival at the customer site.
- Supplies: Verify that the customer has enough supplies on hand. Starter toner included.
- MX-C50TB Black Toner Cartridge
- MX-C50TC Cyan Toner Cartridge
- MX-C50TM Magenta Toner Cartridge
- MX-C50TY Yellow Toner Cartridge
- MX-C50DU-B Black Imaging Kit (includes drum/developer)
- MX-C50DU-S Cyan/Magenta/Yellow (includes drum/developer)