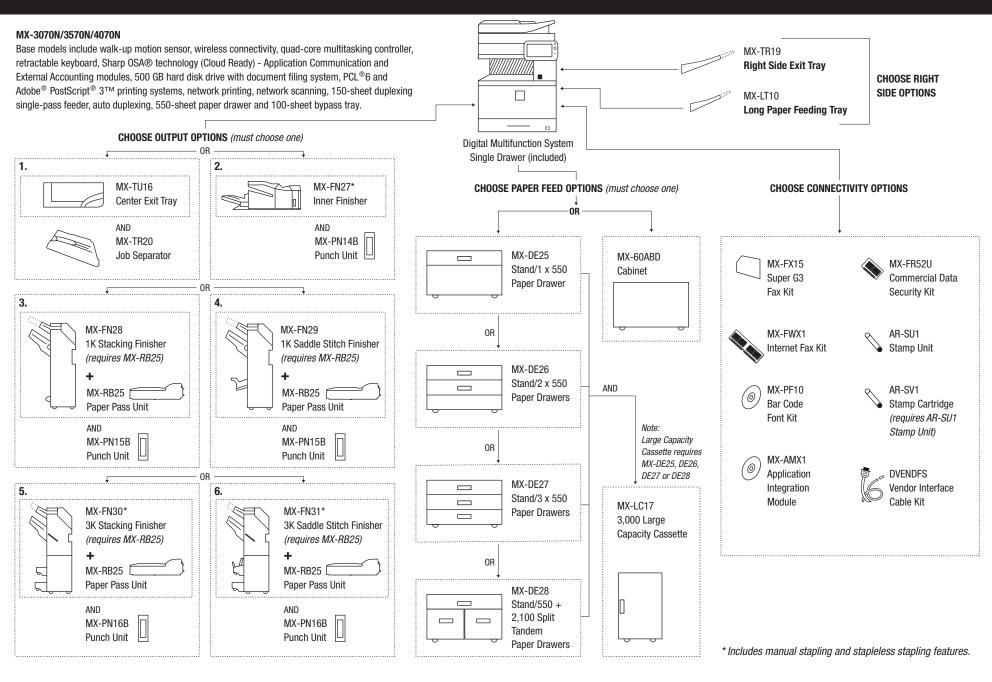
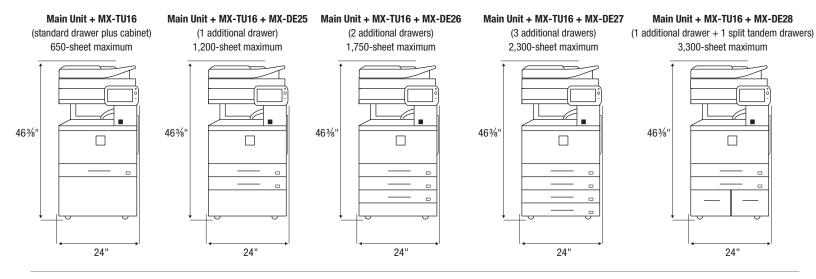


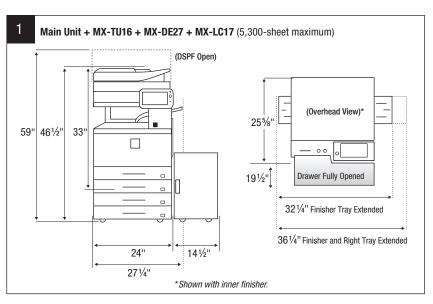
PRODUCT CONFIGURATION

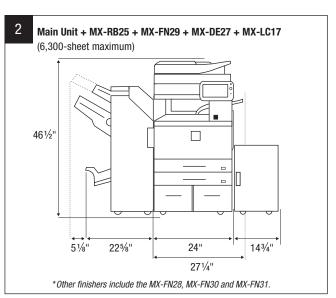




SPACE REQUIREMENTS AND PLANNING







Design and specifications are subject to change without notice. All product dimensions listed are approximate. Sharp, OSA, My Sharp and all related trademarks are trademarks or registered trademarks of Sharp Corporation and/or affiliated companies. Adobe and PostScript® are registered trademarks of Adobe Systems Inc. All other trademarks are the property of their respective owners.

Plan ahead to ensure your installation is a great success! Check the latest information on these products and have the following items available prior to installation.

- Verify power dedication and check for power stability. The MX-3070N/3570N/ 4070N Document Systems require AC 100-127 VAC, 60 HZ power source, draw 12 Amp current (requires 15 Amp circuit breaker).
- Confirm that you have the latest firmware available to upgrade your MX-3070N/ 3570N/4070N Document Systems.
- Some accessories require a product key for operation. You should obtain the accessory Application Code Number, machine's serial number and register online prior to arrival.
- Verify that the customer has enough supplies on-hand to complete a large rush job. After-hours printing and/or holiday work may take place following an installation.

MX-60NTBA Black Toner

MX-60NTCA Cyan Toner

MX-60NTMA Magenta Toner

Yellow Toner

MX-60NVBA Black Developer

MX-60NVSA Cyan/Magenta/Yellow Developer

MX-60NRSA Drum

MX-607HB Toner Collection Container



Check to see if My Sharp™ online training is set up for the end-user.