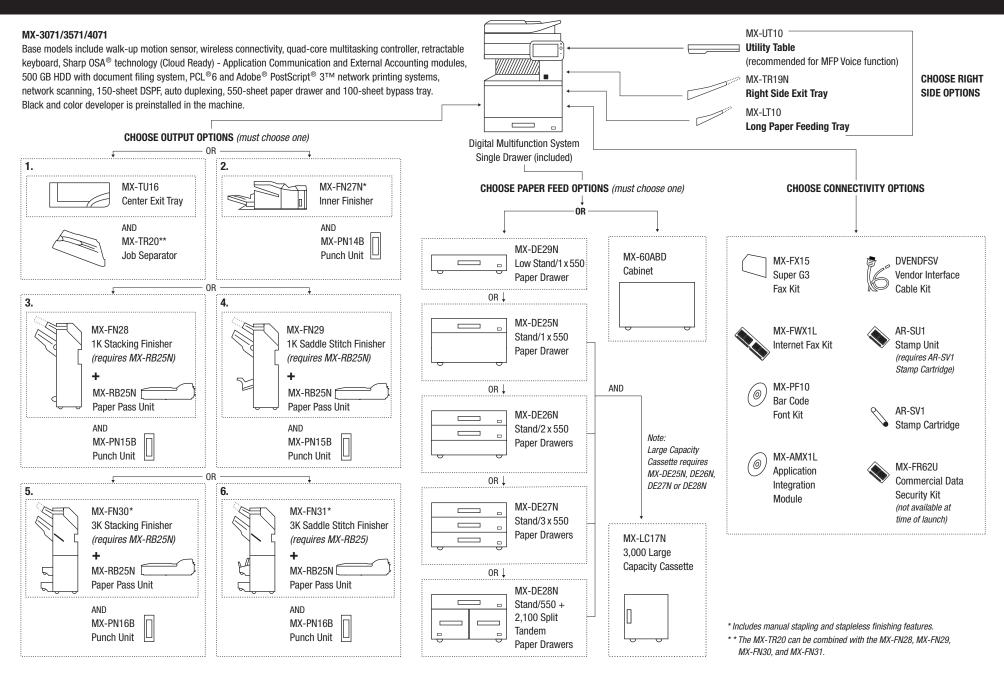


## PRODUCT CONFIGURATION





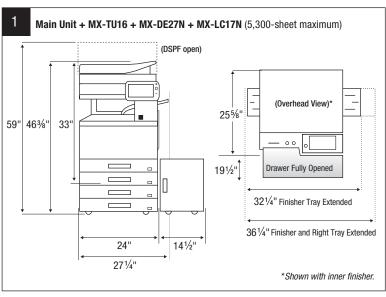
24"

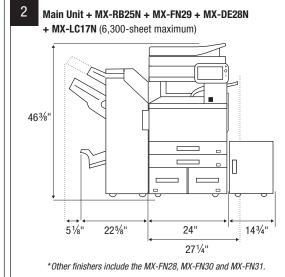
## SPACE REQUIREMENTS AND PLANNING

24"

## Main Unit + MX-TU16 + MX-60ABD Main Unit + MX-TU16 + MX-DE26N Main Unit + MX-TU16 + MX-DE27N Main Unit + MX-TU16 + MX-DE25N Main Unit + MX-TU16 + MX-DE28N Main Unit + MX-TU16 + MX-DE29N (standard drawer plus cabinet) (1 additional drawer) (2 additional drawers) (3 additional drawers) (1 additional drawer + 2 split tandem drawers) (1 additional drawer -650-sheet maximum 1,200-sheet maximum 1,750-sheet maximum 2,300-sheet maximum 3,300-sheet maximum for wheelchair access) 1,200-sheet maximum 463/81 463/81 463/81 463/81 463/81 363/41

24"





24"

Design and specifications are subject to change without notice. All product dimensions listed are approximate.

## Plan ahead to ensure your installation is a great success!

24"

 Firmware: Check the Sharp-PC Service site to make sure the machine and accessories have the latest firmware prior to installation at the customer site.

24"

- Power Source: Verify the power source at the customer site: Requires 110-127 V AC @ 60 HZ with a 15 A receptacle outlet and circuit breaker.
- Product Keys: Obtain application codes for any accessories that may require a product key prior to arrival at the customer site.
- 4. Supplies: Verify that the customer has enough supplies on hand.

MX-61NTBA Black Toner MX-61NVBA Black Developer
MX-61NTCA Cyan Toner MX-61NVSA Color Developer
MX-61NTMA Magenta Toner MX-40NRSA Drum
MX-61NTYA Yellow Toner MX-601HB Toner Collection Container



" Check to see if My Sharp  $^{\text{TM}}$  online training is set up for the end-user.

© 2018 Sharp Electronics Corporation. All rights reserved. Sharp, Sharp OSA, My Sharp and all related trademarks are trademarks or registered trademarks of Sharp Corporation and/or affiliated companies. Adobe and PostScript are registered trademarks of Adobe Systems Inc. All other trademarks are the property of their respective owners.